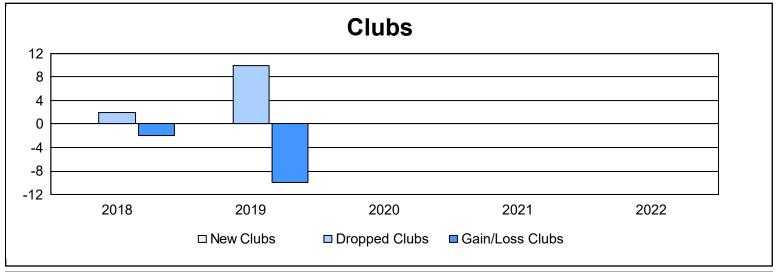
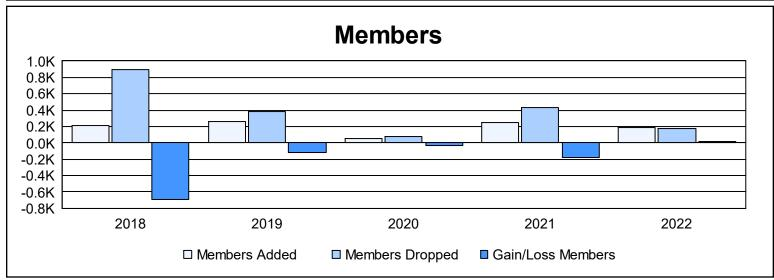
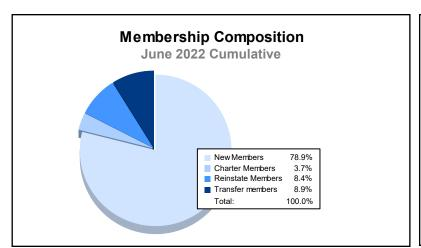
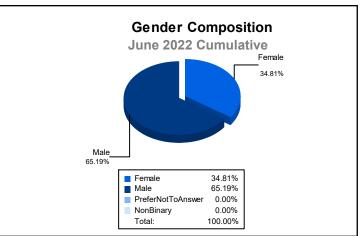
District 394 As of June 2022 Cumulative

Year	New Clubs	Dropped Clubs	Gain/ Loss Clubs	New Members	Charter Members	Reinstate Members	Transfer Members	Total Member Added	Total Members Dropped	Gain/ Loss Members
2017-2018	0	2	-2	129	56	6	19	210	901	-691
2018-2019	0	10	-10	119	98	32	16	265	383	-118
2019-2020	0	0	0	10	23	8	12	53	83	-30
2020-2021	0	0	0	187	17	8	33	245	428	-183
2021-2022	0	0	0	150	7	16	17	190	171	19
Average	0	2	-2	119	40	14	19	193	393	-201









MBR0065 Page 2 of 2 1/10/2023 2:33:15AM